2020 Election Dashboards

Results as of 7:34 AM EST | November 13, 2020
Based on Associated Press data



2020 election status by race: Electoral college and statewide races

President (Electoral College)

K	MA	NV
.L	MD	NY
R	ME	ОН
Z	ME-1	OK
A	ME-2	OR
0	MI	PA
Т	MN	RI
С	MO	SC
E	MS	SD
L	MT	TN
A	NC	TX
łl 💮	ND	UT
Д	NE	VA
)	NE-1	VT
L	NE-2	WA
N	NE-3	WI
S	NH	WV
Υ	NJ	WY
A	NM	
HI A D D D D D D D D D D D D D D D D D D	ND NE NE-1 NE-2 NE-3 NH NJ	VA VT WA WI WV

Senate

AK MT AR NE AZ NH CO NM DE NJ GA-II NC GA-III OK ID OR IL RI IA SC KS SD KY TN LA TX ME VA MA WV MI WY MN	AL	MS
AZ NH CO NM DE NJ GA-II NC GA-III OK ID OR IL RI IA SC KS SD KY TN LA TX ME VA MA WV MI WY	AK	MT
CO NM DE NJ GA-II NC GA-III OK ID OR IL RI IA SC KS SD KY TN LA TX ME VA MA WV MI WY	AR	NE
DE	AZ	NH
GA-II NC GA-III OK ID OR IL RI IA SC KS SD KY TN LA TX ME VA MA WV MI WY	CO	NM
GA-III OK ID OR IL RI IA SC KS SD KY TN LA TX ME VA MA WV MI WY	DE	NJ
ID OR IL RI IA SC KS SD KY TN LA TX ME VA MA WV MI WY	GA-II	NC
IL RI IA SC KS SD KY TN LA TX ME VA MA WV MI WY	GA-III	OK
IA SC KS SD KY TN LA TX ME VA MA WV MI WY	ID	OR
KS SD KY TN LA TX ME VA MA WV MI WY	IL	RI
KY TN LA TX ME VA MA WV MI WY	IA	SC
LA TX ME VA MA WV MI WY	KS	SD
ME VA MA WV MI WY	KY	TN
MA WV MI WY	LA	TX
MI WY	ME	VA
	MA	WV
MN	MI	WY
	MN	

Governor

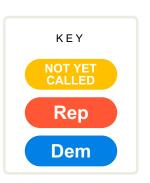
MO
MT
NC
NH
VT
WV
DE
IN
ND
UT
WA





2020 election status by race: House

A12 A1	CAG	CA 22	CO 5	FL 10	10.1	INL 2	N40 4	MI 11	NC 2	NIIO	NIV 16	OU 15	DA 15	TV 4	TV 20	10/0 /
AK-AL	CA-6	CA-32	CO-5	FL-18	IA-1	IN-3	MA-4	MI-11	NC-2	NJ-9	NY-16	OH-15	PA-15	TX-4	TX-30	WA-4
AL-1	CA-7	CA-33	CO-6	FL-19	IA-2	IN-4	MA-5	MI-12	NC-3	NJ-10	NY-17	OH-16	PA-16	TX-5	TX-31	WA-5
AL-2	CA-8	CA-34	CO-7	FL-20	IA-3	IN-5	MA-6	MI-13	NC-4	NJ-11	NY-18	OK-1	PA-17	TX-6	TX-32	WA-6
AL-3	CA-9	CA-35	CT-1	FL-21	IA-4	IN-6	MA-7	MI-14	NC-5	NJ-12	NY-19	OK-2	PA-18	TX-7	TX-33	WA-7
AL-4	CA-10	CA-36	CT-2	FL-22	ID-1	IN-7	MA-8	MN-1	NC-6	NM-1	NY-20	OK-3	RI-1	TX-8	TX-34	WA-8
AL-5	CA-11	CA-37	CT-3	FL-23	ID-2	IN-8	MA-9	MN-2	NC-7	NM-2	NY-21	OK-4	RI-2	TX-9	TX-35	WA-9
AL-6	CA-12	CA-38	CT-4	FL-24	IL-1	IN-9	MD-1	MN-3	NC-8	NM-3	NY-22	OK-5	SC-1	TX-10	TX-36	WA-10
AL-7	CA-13	CA-39	CT-5	FL-25	IL-2	KS-1	MD-2	MN-4	NC-9	NV-1	NY-23	OR-1	SC-2	TX-11	UT-1	WI-1
AR-1	CA-14	CA-40	DE-AL	FL-26	IL-3	KS-2	MD-3	MN-5	NC-10	NV-2	NY-24	OR-2	SC-3	TX-12	UT-2	WI-2
AR-2	CA-15	CA-41	FL-1	FL-27	IL-4	KS-3	MD-4	MN-6	NC-11	NV-3	NY-25	OR-3	SC-4	TX-13	UT-3	WI-3
AR-3	CA-16	CA-42	FL-2	GA-1	IL-5	KS-4	MD-5	MN-7	NC-12	NV-4	NY-26	OR-4	SC-5	TX-14	UT-4	WI-4
AR-4	CA-17	CA-43	FL-3	GA-2	IL-6	KY-1	MD-6	MN-8	NC-13	NY-1	NY-27	OR-5	SC-6	TX-15	VA-1	WI-5
AZ-1	CA-18	CA-44	FL-4	GA-3	IL-7	KY-2	MD-7	MO-1	ND-AL	NY-2	OH-1	PA-1	SC-7	TX-16	VA-2	WI-6
AZ-2	CA-19	CA-45	FL-5	GA-4	IL-8	KY-3	MD-8	MO-2	NE-1	NY-3	OH-2	PA-2	SD-AL	TX-17	VA-3	WI-7
AZ-3	CA-20	CA-46	FL-6	GA-5	IL-9	KY-4	ME-1	МО-3	NE-2	NY-4	OH-3	PA-3	TN-1	TX-18	VA-4	WI-8
AZ-4	CA-21	CA-47	FL-7	GA-6	IL-10	KY-5	ME-2	MO-4	NE-3	NY-5	OH-4	PA-4	TN-2	TX-19	VA-5	WV-1
AZ-5	CA-22	CA-48	FL-8	GA-7	IL-11	KY-6	MI-1	MO-5	NH-1	NY-6	OH-5	PA-5	TN-3	TX-20	VA-6	WV-2
AZ-6	CA-23	CA-49	FL-9	GA-8	IL-12	LA-1	MI-2	MO-6	NH-2	NY-7	OH-6	PA-6	TN-4	TX-21	VA-7	WV-3
AZ-7	CA-24	CA-50	FL-10	GA-9	IL-13	LA-2	MI-3	MO-7	NJ-1	NY-8	OH-7	PA-7	TN-5	TX-22	VA-8	WY-AL
AZ-8	CA-25	CA-51	FL-11	GA-10	IL-14	LA-3	MI-4	MO-8	NJ-2	NY-9	OH-8	PA-8	TN-6	TX-23	VA-9	
AZ-9	CA-26	CA-52	FL-12	GA-11	IL-15	LA-4	MI-5	MS-1	NJ-3	NY-10	OH-9	PA-9	TN-7	TX-24	VA-10	
CA-1	CA-27	CA-53	FL-13	GA-12	IL-16	LA-5	MI-6	MS-2	NJ-4	NY-11	OH-10	PA-10	TN-8	TX-25	VA-11	
CA-2	CA-28	CO-1	FL-14	GA-13	IL-17	LA-6	MI-7	MS-3	NJ-5	NY-12	OH-11	PA-11	TN-9	TX-26	VT-AL	
CA-3	CA-29	CO-2	FL-15	GA-14	IL-18	MA-1	MI-8	MS-4	NJ-6	NY-13	OH-12	PA-12	TX-1	TX-27	WA-1	
CA-3	CA-29	CO-3	FL-15	HI-1	IN-1	MA-2	MI-9	MT-AL	NJ-7	NY-14	OH-12	PA-12	TX-2	TX-28	WA-1	
			-													
CA-5	CA-31	CO-4	FL-17	HI-2	IN-2	MA-3	MI-10	NC-1	NJ-8	NY-15	OH-14	PA-14	TX-3	TX-29	WA-3	





Alaska races

Race	Winner	Election Results	Cook Rating
US Senate	Dan Sullivan (R) (re-elected)	Rep 41% 54%	Lean R
AK-AL	Don Young (R) (re-elected)	Rep 45% 55%	Lean R



Alabama races (page 1 of 2)

Race	Winner	Election Results	Cook Rating
US Senate	Tommy Tuberville (R) (new member)	Rep 40% 60%	Lean R
AL-1	Jerry Carl (R) (new member)	Rep 35% 65%	Solid R
AL-2	Barry Moore (R) (new member)	Rep 35% 65%	Solid R
AL-3	Mike Rogers (R) (re-elected)	Rep 32% 68%	Solid R
AL-4	Robert Aderholt (R) (re-elected)	Rep 17% 83%	Solid R
AL-5	Mo Brooks (R) (re-elected)	AP does not report election results for this race	Solid R



Alabama races (page 2 of 2)

Race	Winner	Election Results	Cook Rating
AL-6	Gary Palmer (R) (re-elected)	AP does not report election results for this race	Solid R
AL-7	Terri Sewell (D) (re-elected)	AP does not report election results for this race	Solid D



Arkansas races

Race	Winne	er	E	lection Results	Cook Rating
US Senate		Tom Cotton (R) (re-elected)	Rep	33% 67%	Solid R
AR-1		Rick Crawford (R) (re-elected)	Rep	AP does not report election results for this race	Solid R
AR-2		French Hill (R) (re-elected)	Rep	44% 56%	Toss Up
AR-3		Steve Womack (R) (re-elected)	✓ Rep	32% 64%	Solid R
AR-4		Bruce Westerman (R) (re-elected)	Rep	27% 70%	Solid R



Arizona races (page 1 of 2)

Race	Winner	Election Results	Cook Rating
US Senate	Mark Kelly (D) (new member)	Dem 51% 49%	Lean D
AZ-1	Tom O'Halleran (D) (re-elected)	Dem 52% 48%	Lean D
AZ-2	Ann Kirkpatrick (D) (re-elected)	Dem 55% 45%	Solid D
AZ-3	Raul Grijalva (D) (re-elected)	Dem 65% 35%	Solid D
AZ-4	Paul Gosar (R) (re-elected)	Rep 30% 70%	Solid R
AZ-5	Andy Biggs (R) (re-elected)	Rep 41% 59%	Solid R



Arizona races (page 2 of 2)

Race	Winner	Election Results	Cook Rating
AZ-6	David Schweikert (R) (re-elected)	Rep 48% 52%	Toss Up
AZ-7	Ruben Gallego (D) (re-elected)	Dem 77% 23%	Solid D
AZ-8	Debbie Lesko (R) (re-elected)	✓ Rep 40% 60%	Solid R
AZ-9	Greg Stanton (D) (re-elected)	Dem 62% 38%	Solid D



California races (page 1 of 9)

Race	Winner	Election Results	Cook Rating
CA-1	Doug LaMalfa (R) (re-elected)	Rep 43% 57%	Solid R
CA-2	Jared Huffman (D) (re-elected)	Dem 78% 22%	Solid D
CA-3	John Garamendi (D) (re-elected)	Dem 55% 45%	Solid D
CA-4	Tom McClintock (R) (re-elected)	Rep 44% 56%	Likely R
CA-5	Mike Thompson (D) (re-elected)	Dem 78% 22%	Solid D
CA-6	Doris Matsui (D) (re-elected)	Dem 75% 25%	Solid D



California races (page 2 of 9)

Race	Winner	Election Results	Cook Rating
CA-7	Ami Bera (D) (re-elected)	Dem 59% 41%	Solid D
CA-8	Jay Obernolte (R) (new member)	• Rep 44% 56%	Solid R
CA-9	Jerry McNerney (D) (re-elected)	Dem 59% 41%	Solid D
CA-10	Josh Harder (D) (re-elected)	Dem 56% 44%	Likely D
CA-11	Mark DeSaulnier (D) (re-elected)	Dem 73% 27%	Solid D
CA-12	Nancy Pelosi (D) (re-elected)	Dem 78% 22%	Solid D



California races (page 3 of 9)

Race	Winner	Election Results	Cook Rating
CA-13	Barbara Lee (D) (re-elected)	Open 90% 10%	Solid D
CA-14	Jackie Speier (D) (re-elected)	✓ Dem 79% 21%	Solid D
CA-15	Eric Swalwell (D) (re-elected)	Dem 71% 29%	Solid D
CA-16	Jim Costa (D) (re-elected)	Dem 59% 41%	Solid D
CA-17	Ro Khanna (D) (re-elected)	✓ Dem 71% 29%	Solid D
CA-18	Anna Eshoo (D) (re-elected)	Obem 63% 37%	Solid D

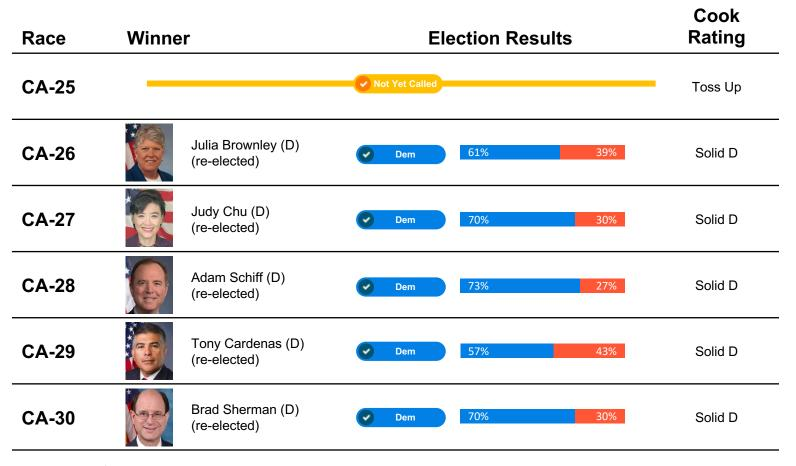


California races (page 4 of 9)

Race	Winner	Election Results	Cook Rating
CA-19	Zoe Lofgren (D) (re-elected)	Dem 72% 28%	Solid D
CA-20	Jimmy Panetta (D) (re-elected)	Dem 77% 23%	Solid D
CA-21		Not Yet Called	Toss Up
CA-22	Devin Nunes (R) (re-elected)	Rep 54%	Likely R
CA-23	Kevin McCarthy (R) (re-elected)	Rep 39% 61%	Solid R
CA-24	Salud Carbajal (D) (re-elected)	Dem 59% 41%	Solid D



California races (page 5 of 9)





California races (page 6 of 9)

Race	Winner	Election Results	Cook Rating
CA-31	Pete Aguilar (D) (re-elected)	✓ Dem 61% 39%	Solid D
CA-32	Grace Napolitano (re-elected)	(D) Dem 67% 33%	Solid D
CA-33	Ted Lieu (D) (re-elected)	Dem 68% 32%	Solid D
CA-34	Jimmy Gomez (D) (re-elected)	Dem 53% 47%	Solid D
CA-35	Norma Torres (D) (re-elected)	Dem 69% 31%	Solid D
CA-36	Raul Ruiz (D) (re-elected)	✓ Dem 61% 39%	Solid D



California races (page 7 of 9)

Race	Winner	Election Results	Cook Rating
CA-37	Karen Bass (D) (re-elected)	✓ Dem 86% 14%	Solid D
CA-38	Linda Sanchez (D) (re-elected)	Dem 74% 26%	Solid D
CA-39		Not Yet Called	Likely D
CA-40	Lucille Roybal-Allard (D) (re-elected)	Dem 73% 27%	Solid D
CA-41	Mark Takano (D) (re-elected)	Dem 64% 36%	Solid D
CA-42	Ken Calvert (R) (re-elected)	✓ Rep 43% 57%	Solid R



California races (page 8 of 9)

Race	Winner	Election Results	Cook Rating
CA-43	Maxine Waters (D) (re-elected)	✓ Dem 72% 28%	Solid D
CA-44	Nanette Barragan (D) (re-elected)	Dem 68% 32%	Solid D
CA-45	Katie Porter (D) (re-elected)	Dem 53% 47%	Solid D
CA-46	Lou Correa (D) (re-elected)	Dem 69% 31%	Solid D
CA-47	Alan Lowenthal (D) (re-elected)	✓ Dem 63% 37%	Solid D
CA-48	Michelle Steel (R) (new member)	√ Rep 49% 51%	Lean D



California races (page 9 of 9)

Race	Winner	Election Results		
CA-49	Mike Levin (D) (re-elected)	Dem 53% 47%	Solid D	
CA-50	Darrell Issa (R) (new member)	Rep 46% 54%	Lean R	
CA-51	Juan Vargas (D) (re-elected)	Dem 69% 31%	Solid D	
CA-52	Scott Peters (D) (re-elected)	Dem 62% 38%	Solid D	
CA-53	Sara Jacobs (D) (new member)	Dem 60% 40%	Solid D	



Colorado races (page 1 of 2)

Race	Winner	Election Results	Cook Rating	
US Senate	John Hickenlooper (D) (new member)	Dem 53% 44%	Lean D	
CO-1	Diana DeGette (D) (re-elected)	✓ Dem 74% 23%	Solid D	
CO-2	Joe Neguse (D) (re-elected)	Dem 61% 36%	Solid D	
CO-3	Lauren Boebert (R) (new member)	✓ R ep 45% 51%	Lean R	
CO-4	Ken Buck (R) (re-elected)	Rep 37% 60%	Solid R	
CO-5	Doug Lamborn (R) (re-elected)	Rep 37% 58%	Solid R	



Colorado races (page 2 of 2)

Race	Winner	Election Results	Cook Rating
CO-6	Jason Crow (D) (re-elected)	Dem 57% 40%	Solid D
CO-7	Ed Perlmutter (D) (re-elected)	Dem 59% 38%	Solid D



Connecticut races

Race	Winner	Election Results	Rating
CT-1	John Larson (D) (re-elected)	Dem 64% 35%	Solid D
CT-2	Joe Courtney (D) (re-elected)	Dem 59% 38%	Solid D
СТ-3	Rosa DeLauro (D) (re-elected)	Dem 59% 40%	Solid D
CT-4	Jim Himes (D) (re-elected)	Dem 62% 36%	Solid D
CT-5	Jahana Hayes (D) (re-elected)	Dem 55% 43%	Solid D



Delaware races

Race	Winne	r		EI	ection R	esults		Cook Rating
Governor		John Carney (D) (re-elected)	•	Dem	59%		39%	Solid D
US Senate		Christopher Coons (D) (re-elected)	•	Dem	59%		38%	Solid D
DE-AL		Lisa Rochester (D) (re-elected)	•	Dem	58%		40%	Solid D



Florida races (page 1 of 5)

Race	Winner	Election Results	Cook Rating
FL-1	Matt Gaetz (R) (re-elected)	Rep 34% 65%	Solid R
FL-2	Neal Dunn (R) (re-elected)	AP does not report election results for this race	Solid R
FL-3	Kat Cammack (R) (new member)	Rep 43% 57%	Solid R
FL-4	John Rutherford (R) (re-elected)	Rep 39% 61%	Solid R
FL-5	Al Lawson (D) (re-elected)	Dem 65% 35%	Solid D
FL-6	Michael Waltz (R) (re-elected)	Rep 39% 61%	Solid R



Florida races (page 2 of 5)

Race	Winner	Election Results	Cook Rating
FL-7	Stephanie Murphy (D) (re-elected)	Dem 55% 43%	Solid D
FL-8	Bill Posey (R) (re-elected)	Rep 39% 61%	Solid R
FL-9	Darren Soto (D) (re-elected)	Dem 56% 44%	Solid D
FL-10	Val Demings (D) (re-elected)	Dem 64% 36%	Solid D
FL-11	Daniel Webster (R) (re-elected)	AP does not report election results for this race	Solid R
FL-12	Gus Bilirakis (R) (re-elected)	Rep 37% 63%	Solid R



Florida races (page 3 of 5)

Race	Winner			Ele	ults	Cook Rating	
FL-13		harlie Crist (D) e-elected)	•	Dem	53%	47%	Solid D
FL-14		athy Castor (D) e-elected)	•	Dem	60%	40%	Solid D
FL-15		cott Franklin (R) new member)	•	Rep	45%	55%	Lean R
FL-16		ern Buchanan (R) e-elected)	•	Rep	44%	56%	Likely R
FL-17		reg Steube (R) e-elected)	•	Rep	34%	65%	Solid R
FL-18		rian Mast (R) e-elected)	•	Rep	41%	56%	Likely R



Florida races (page 4 of 5)

Race	Winner	Election Results	Cook Rating
FL-19	Byron Donalds (R) (new member)	Rep 39% 61%	Solid R
FL-20	Alcee Hastings (D) (re-elected)	✓ Dem 79% 21%	Solid D
FL-21	Lois Frankel (D) (re-elected)	Dem 59% 39%	Solid D
FL-22	Ted Deutch (D) (re-elected)	Dem 59% 41%	Solid D
FL-23	Debbie Wasserman Schultz (D) (re-elected)	Dem 58% 42%	Solid D
FL-24	Frederica Wilson (D) (re-elected)	Dem 76% 20%	Solid D

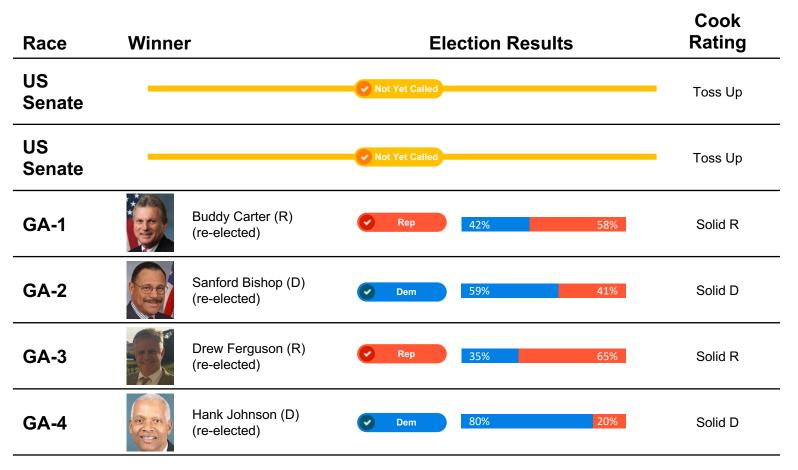


Florida races (page 5 of 5)

Race	Winner	nner Election Results					
FL-25	Mario Diaz-Balart (R) (re-elected)	AP does not report election results for this race	Solid R				
FL-26	Carlos Gimenez (R) (new member)	Rep 48% 52%	Lean D				
FL-27	Maria Elvira Salazar (R) (new member)	Rep 49% 51%	Likely D				



Georgia races (page 1 of 3)





Georgia races (page 2 of 3)

Race	Winner	Election Results	Cook Rating
GA-5	Nikema Williams (D) (new member)	→ Dem 85% 15%	Solid D
GA-6	Lucy McBath (D) (re-elected)	Dem 55% 45%	Likely D
GA-7	Carolyn Bourdeaux (D) (new member)	Dem 51% 49%	Lean D
GA-8	Austin Scott (R) (re-elected)	✓ Rep 35% 65%	Solid R
GA-9	Andrew Clyde (R) (new member)	✓ Rep 79%	Solid R
GA-10	Jody Hice (R) (re-elected)	Rep 38% 62%	Solid R



Georgia races (page 3 of 3)

Race	Winner	Election Results	Cook Rating
GA-11	Barry Loudermilk (R) (re-elected)	Rep 40% 60%	Solid R
GA-12	Rick Allen (R) (re-elected)	Rep 42% 58%	Solid R
GA-13	David Scott (D) (re-elected)	Dem 77% 23%	Solid D
GA-14	Marjorie Greene (R) (new member)	Rep 25% 75%	Solid R



Hawaii races

Race	Winner	Election Results	Cook Rating
HI-1	Ed Case (D) (re-elected)	Dem 72% 28%	Solid D
HI-2	Kaiali'i Kahele (D) (new member)	Oem 63% 31%	Solid D



Iowa races

Race	Winner	Election Results	Cook Rating
US Senate	Joni Ernst (R) (re-elected)	Rep 45% 52%	Toss Up
IA-1	Ashley Hinson (R) (new member)	Rep 49% 51%	Toss Up
IA-2		✓ Not Yet Called	Toss Up
IA-3	Cindy Axne (D) (re-elected)	Dem 49% 48%	Lean D
IA-4	Randy Feenstra (R) (new member)	Rep 38% 62%	Solid R



Idaho races

Race	Winner	Election Results	Cook Rating
US Senate	Jim Risch (R) (re-elected)	Rep 33% 63%	Solid R
ID-1	Russ Fulcher (R) (re-elected)	29% 68%	Solid R
ID-2	Mike Simpson (R) (re-elected)	Rep 32% 64%	Solid R



Illinois races (page 1 of 4)

Race	Winner	Election Results	Cook Rating
US Senate	Richard Durbin (D) (re-elected)	Dem 53% 40%	Solid D
IL-1	Bobby Rush (D) (re-elected)	Dem 73% 27%	Solid D
IL-2	Robin Kelly (D) (re-elected)	✓ Dem 78% 22%	Solid D
IL-3	Marie Newman (D) (new member)	Dem 54% 46%	Solid D
IL-4	Chuy Garcia (D) (re-elected)	Dem 83% 17%	Solid D
IL-5	Mike Quigley (D) (re-elected)	Oem 69% 29%	Solid D



Illinois races (page 2 of 4)

Race	Winne		E	lectio	n Resul	ts	Cook Rating	
IL-6		Sean Casten (D) (re-elected)	•	Dem	52%	6	46%	Solid D
IL-7		Danny Davis (D) (re-elected)	•	Dem	81%	6	13%	Solid D
IL-8		Raja Krishnamoorthi (D) (re-elected)	•	Dem	72%	6	28%	Solid D
IL-9		Janice Schakowsky (D) (re-elected)		Dem	69%	6	31%	Solid D
IL-10		Brad Schneider (D) (re-elected)	•	Dem	61%	6	39%	Solid D
IL-11		Bill Foster (D) (re-elected)	•	Dem	63%	6	37%	Solid D



Illinois races (page 3 of 4)

Race	Winner	Election Results	Cook Rating
IL-12	Mike Bost (R) (re-elected)	Rep 39% 61%	Solid R
IL-13	Rodney Davis (R) (re-elected)	Rep 45% 55%	Toss Up
IL-14	Lauren Underwood (D) (re-elected)	Dem 51% 49%	Likely D
IL-15	Mary Miller (R) (new member)	✓ R ep 26% 74%	Solid R
IL-16	Adam Kinzinger (R) (re-elected)	Rep 35% 65%	Solid R
IL-17	Cheri Bustos (D) (re-elected)	Dem 52% 48%	Lean D



Illinois races (page 4 of 4)

Race	Winner	Election Results	Cook Rating
IL-18	Darin LaHood (R) (re-elected)	Rep 71%	Solid R



Indiana races (page 1 of 2)

Race	Winner	Election Results	Cook Rating
Governor	Eric Holcomb (R (re-elected)	Rep 32% 57%	Solid R
IN-1	Frank Mrvan (D) (new member)	Dem 57% 40%	Solid D
IN-2	Jackie Walorski (re-elected)	(R) Rep 38% 62%	Solid R
IN-3	Jim Banks (R) (re-elected)	Rep 32% 68%	Solid R
IN-4	Jim Baird (R) (re-elected)	Rep 33% 67%	Solid R
IN-5	Victoria Spartz (I (new member)	R) Rep 46% 50%	Toss Up



Indiana races (page 2 of 2)

Race	Winner			EI	ection Re	sults	Cook Rating
IN-6		Pence (R) lected)	•	Rep	28%	69%	Solid R
IN-7		e Carson (D) lected)	•	Dem	62%	38%	Solid D
IN-8		/ Bucshon (R) lected)	•	Rep	30%	67%	Solid R
IN-9		Hollingsworth (R) lected)	•	Rep	35%	61%	Solid R



Kansas races

Race	Winner		Election Results			Cook Rating
US Senate		Marshall (R) nember)	Rep	42%	53%	Lean R
KS-1		/ Mann (R) nember)	Rep	29%	71%	Solid R
KS-2		.aTurner (R) nember)	Rep	41%	55%	Likely R
KS-3	Sharic (re-ele	e Davids (D) cted)	Dem	53%	44%	Solid D
KS-4	Ron E (re-ele	stes (R) ccted)	Rep	36%	64%	Solid R



Kentucky races (page 1 of 2)

Race	Winner	Election Results	Cook Rating
US Senate	Mitch McConnell (R) (re-elected)	Rep 38% 58%	Likely R
KY-1	James Comer (R) (re-elected)	Rep 25% 75%	Solid R
KY-2	Brett Guthrie (R) (re-elected)	Rep 26% 71%	Solid R
KY-3	John Yarmuth (D) (re-elected)	Dem 63% 37%	Solid D
KY-4	Thomas Massie (R) (re-elected)	Rep 33% 67%	Solid R
KY-5	Harold Rogers (R) (re-elected)	Rep 16% 84%	Solid R



Kentucky races (page 2 of 2)

Race	Winner	Election Results	Cook Rating
KY-6	Andy Barr (R) (re-elected)	Rep 57%	Likely R



Louisiana races (page 1 of 2)

Race	Winner	Election Results	Cook Rating
US Senate	Bill Cassidy (R) (re-elected)	Rep 19% 59%	Solid R
LA-1	Steve Scalise (R) (re-elected)	Rep 25% 72%	Solid R
LA-2	Cedric Richmond (D) (re-elected)	Dem 64% 15%	Solid D
LA-3	Clay Higgins (R) (re-elected)	Rep 18% 68%	Solid R
LA-4	Mike Johnson (R) (re-elected)	Rep 25% 60%	Solid R
LA-5		Not Yet Called	Solid R



Louisiana races (page 2 of 2)

Race	Winner	Election Results	Cook Rating
LA-6	Garret Graves (R) (re-elected)	Rep 26% 71%	Solid R



Massachusetts races (page 1 of 2)

Race	Winne	er	Ele	ection Results	Cook Rating
US Senate		Edward Markey (D) (re-elected)	Dem	66% 34%	Solid D
MA-1		Richard Neal (D) (re-elected)	✓ Dem	AP does not report election results for this race	Solid D
MA-2		James McGovern (D) (re-elected)	Dem	65% 35%	Solid D
MA-3	* Section of the sect	Lori Trahan (D) (re-elected)	Dem	AP does not report election results for this race	Solid D
MA-4		Jake Auchincloss (D) (new member)	Dem	61% 39%	Solid D
MA-5		Katherine Clark (D) (re-elected)	Dem	74% 26%	Solid D



Massachusetts races (page 2 of 2)

Race	Winner	Election Results	Cook Rating
MA-6	Seth Moulton (D) (re-elected)	Dem 65% 35%	Solid D
MA-7	Ayanna Pressley (I (re-elected)	Dem 87% 13%	Solid D
MA-8	Stephen Lynch (D) (re-elected)	Dem 81% 19%	Solid D
MA-9	Bill Keating (D) (re-elected)	Dem 62% 36%	Solid D



Maryland races (page 1 of 2)

Race	Winner	Election Results	Cook Rating
MD-1	Andy Harris (R) (re-elected)	Rep 36% 64%	Solid R
MD-2	Dutch Ruppersberger (D) (re-elected)	Dem 67% 33%	Solid D
MD-3	John Sarbanes (D) (re-elected)	Dem 69% 31%	Solid D
MD-4	Anthony Brown (D) (re-elected)	Dem 79% 21%	Solid D
MD-5	Steny Hoyer (D) (re-elected)	Dem 68% 32%	Solid D
MD-6	David Trone (D) (re-elected)	Dem 56% 42%	Solid D



Maryland races (page 2 of 2)

Race	Winner	Election Results	Cook Rating
MD-7	Kweisi Mfume (D) (re-elected)	Dem 72% 28%	Solid D
MD-8	Jamie Raskin (D) (re-elected)	Dem 66% 34%	Solid D



Maine races

Race	Winner	Election Results	Cook Rating
US Senate	Susan Collins (R) (re-elected)	Rep 42% 51%	Toss Up
ME-1	Chellie Pingree (D) (re-elected)	Dem 62% 38%	Solid D
ME-2	Jared Golden (D) (re-elected)	Dem 53% 47%	Likely D



Michigan races (page 1 of 3)

Race	Winner		Ele	ection Resu	Its	Cook Rating
US Senate	Gary Pete (re-electe		Dem	50%	48%	Lean D
MI-1	Jack Berg (re-electe		Rep	37%	61%	Solid R
MI-2	Bill Huize (re-electe		Rep	38%	59%	Solid R
MI-3	Peter Me (new mer		Rep	47%	53%	Toss Up
MI-4	John Mod (re-electe	olenaar (R) d)	Rep	32%	65%	Solid R
MI-5	Daniel Kil (re-electe		Dem	54%	42%	Solid D



Michigan races (page 2 of 3)

Race	Winner	Election Results	Cook Rating
MI-6	Fred Upton (R) (re-elected)	Rep 40% 56%	Lean R
MI-7	Tim Walberg (R) (re-elected)	✓ Rep 41% 59%	Solid R
MI-8	Elissa Slotkin (D) (re-elected)	Dem 51% 47%	Lean D
MI-9	Andy Levin (D) (re-elected)	Dem 58% 38%	Solid D
MI-10	Lisa McClain (R) (new member)	Rep 34% 66%	Solid R
MI-11	Haley Stevens (D) (re-elected)	✓ Dem 50% 48%	Lean D



Michigan races (page 3 of 3)

Race	Winner	Election Results	Cook Rating
MI-12	Debbie Dingell (D) (re-elected)	✓ Dem 66% 31%	Solid D
MI-13	Rashida Tlaib (D) (re-elected)	Dem 78% 19%	Solid D
MI-14	Brenda Lawrence (D) (re-elected)	Dem 79% 19%	Solid D



Minnesota races (page 1 of 2)

Race	Winner	Election Results	Cook Rating
US Senate	Tina Smith (D) (re-elected)	Dem 49% 44%	Solid D
MN-1	Jim Hagedorn (R) (re-elected)	Rep 46% 49%	Toss Up
MN-2	Angie Craig (D) (re-elected)	Dem 48% 46%	Likely D
MN-3	Dean Phillips (D) (re-elected)	Dem 56% 44%	Solid D
MN-4	Betty McCollum (D) (re-elected)	Dem 63% 29%	Solid D
MN-5	Ilhan Omar (D) (re-elected)	✓ Dem 64% 26%	Solid D



Minnesota races (page 2 of 2)

Race	Winner	Election Results	Cook Rating
MN-6	Tom Emmer (R) (re-elected)	Rep 34% 66%	Solid R
MN-7	Michelle Fischbach (R) (new member)	Rep 40% 53%	Toss Up
MN-8	Pete Stauber (R) (re-elected)	Rep 38% 57%	Solid R



Missouri races (page 1 of 2)

Race	Winne	er		Ele	ection R	esults	Cook Rating
Governor		Mike Parson (R) (re-elected)	•	Rep	41%	57%	Lean R
MO-1		Cori Bush (D) (new member)	•	Dem	79%	19%	Solid D
MO-2		Ann Wagner (R) (re-elected)	•	Rep	45%	52%	Toss Up
MO-3		Blaine Luetkemeyer (R) (re-elected)	•	Rep	29%	69%	Solid R
MO-4		Vicky Hartzler (R) (re-elected)	•	Rep	30%	68%	Solid R
MO-5		Emanuel Cleaver (D) (re-elected)	•	Dem	59%	39%	Solid D



Missouri races (page 2 of 2)

Race	Winner	Election Results	Cook Rating
MO-6	Sam Graves (R) (re-elected)	Rep 31% 67%	Solid R
MO-7	Billy Long (R) (re-elected)	✓ Rep 27% 69%	Solid R
MO-8	Jason Smith (R) (re-elected)	✓ Rep 21% 77%	Solid R



Mississippi races

Race	Winner	Election Results	Cook Rating
US Senate	Cindy Hyde-Smith (R) (re-elected)	Rep 42% 56%	Likely R
MS-1	Trent Kelly (R) (re-elected)	Rep 30% 70%	Solid R
MS-2	Bennie Thompson (D) (re-elected)	Dem 64% 36%	Solid D
MS-3	Michael Guest (R) (re-elected)	Rep 35% 65%	Solid R
MS-4	Steven Palazzo (R) (re-elected)	AP does not report election results for this race	Solid R



Montana races

Race	Winner			Ele	ction Re	sults		Cook Rating
Governor		eg Gianforte (R) w member)	•	Rep	42%		54%	Toss Up
US Senate		ve Daines (R) elected)	•	Rep	45%		55%	Toss Up
MT-AL		tt Rosendale (R) w member)	•	Rep	44%		56%	Lean R



North Carolina races (page 1 of 3)

Race	Winner			EI	Cook Rating		
Governor		Roy Cooper (D) (re-elected)	•	Dem	52%	47%	Likely D
US Senate		Thom Tillis (R) (re-elected)	•	Rep	47%	49%	Toss Up
NC-1		G.K. Butterfield (D) (re-elected)	•	Dem	54%	46%	Solid D
NC-2	(A)	Deborah Ross (D) (new member)	•	Dem	63%	35%	Likely D
NC-3		Greg Murphy (R) (re-elected)	•	Rep	37%	63%	Solid R
NC-4	E	David Price (D) (re-elected)	•	Dem	67%	33%	Solid D



North Carolina races (page 2 of 3)

Race	Winner	Election Results	Cook Rating
NC-5	Virginia Foxx (R) (re-elected)	Rep 31% 67%	Solid R
NC-6	Kathy Manning (D) (new member)	Dem 62% 38%	Likely D
NC-7	David Rouzer (R) (re-elected)	Rep 40% 60%	Solid R
NC-8	Richard Hudson (R) (re-elected)	✓ Rep 53%	Lean R
NC-9	Dan Bishop (R) (re-elected)	Rep 44% 56%	Lean R
NC-10	Patrick McHenry (R) (re-elected)	Rep 31% 69%	Solid R



North Carolina races (page 3 of 3)

Race	Winner	Election Results	Cook Rating
NC-11	Madison Cawthorn (R) (new member)	Rep 54%	Lean R
NC-12	Alma Adams (D) (re-elected)	AP does not report election results for this race	Solid D
NC-13	Ted Budd (R) (re-elected)	Rep 32% 68%	Solid R



North Dakota races

Race	Winne	er		E	lection Res	ults	Cook Rating
Governor		Doug Burgum (R) (re-elected)	•	Rep	27%	69%	Solid R
ND-AL		Kelly Armstrong (R) (re-elected)	•	Rep	28%	69%	Solid R



Nebraska races

Race	Winner	Election Results	Cook Rating
US Senate	Ben Sasse (R) (re-elected)	Rep 26% 68%	Solid R
NE-1	Jeff Fortenberry (R) (re-elected)	Rep 38% 60%	Solid R
NE-2	Donald Bacon (R) (re-elected)	√ Rep 46% 51%	Toss Up
NE-3	Adrian Smith (R) (re-elected)	Rep 18% 79%	Solid R



New Hampshire races

Race	Winne	er		E	Election Re	esults	Cook Rating
Governor		Chris Sununu (R) (re-elected)	•	Rep	33%	65%	Solid R
US Senate		Jeanne Shaheen (D) (re-elected)	•	Dem	57%	41%	Solid D
NH-1		Chris Pappas (D) (re-elected)	•	Dem	51%	46%	Likely D
NH-2		Ann McLane Kuster (D) (re-elected)	②	Dem	54%	44%	Solid D



New Jersey races (page 1 of 3)

Race	Winner	Election Results	Cook Rating
US Senate	Cory Booker (D) (re-elected)	Dem 57% 41%	Solid D
NJ-1	Donald Norcross (D) (re-elected)	Dem 62% 38%	Solid D
NJ-2	Jeff Van Drew (R) (re-elected)	Rep 46% 52%	Toss Up
NJ-3	Andy Kim (D) (re-elected)	Dem 53% 45%	Likely D
NJ-4	Christopher Smith (R) (re-elected)	Rep 38% 60%	Solid R
NJ-5	Josh Gottheimer (D) (re-elected)	Dem 53% 45%	Solid D



New Jersey races (page 2 of 3)

Race	Winner	Election Results	Cook Rating
NJ-6	Frank Pallone (D) (re-elected)	Dem 61% 39%	Solid D
NJ-7	Tom Malinowski (D) (re-elected)	Dem 51% 49%	Lean D
NJ-8	Albio Sires (D) (re-elected)	Dem 75% 24%	Solid D
NJ-9	Bill Pascrell (D) (re-elected)	Dem 66% 32%	Solid D
NJ-10	Donald Payne Jr. (D) (re-elected)	Dem 84% 13%	Solid D
NJ-11	Mikie Sherrill (D) (re-elected)	Dem 54% 46%	Solid D



New Jersey races (page 3 of 3)

Race	Winner	Election Results	Cook Rating
NJ-12	Bonnie Watson Coleman (D) (re-elected)	Dem 67% 31%	Solid D



New Mexico races

Race	Winner	Election Results	Cook Rating
US Senate	Ben Ray Lujan (D) (new member)	Dem 52% 46%	Solid D
NM-1	Deb Haaland (D) (re-elected)	Dem 58% 42%	Solid D
NM-2	Yvette Herrell (R) (new member)	Rep 46% 54%	Toss Up
NM-3	Teresa Leger Fernandez (D) (new member)	Dem 59% 41%	Solid D

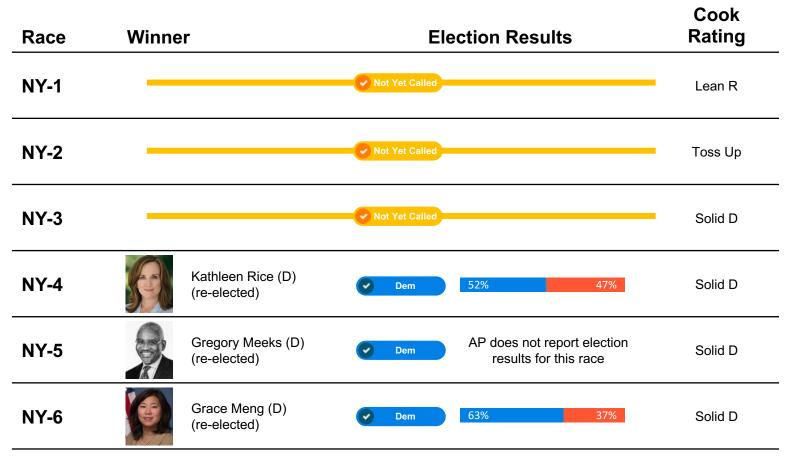


Nevada races

Race	Winner	Election Results	Cook Rating
NV-1	Dina Titus (D) (re-elected)	Dem 62% 33%	Solid D
NV-2	Mark Amodei (R) (re-elected)	Rep 41% 56%	Solid R
NV-3	Susie Lee (D) (re-elected)	✓ Dem 49% 45%	Lean D
NV-4	Steven Horsford (D) (re-elected)	Dem 51% 46%	Likely D



New York races (page 1 of 5)





New York races (page 2 of 5)

Race	Winner	Election Results	Cook Rating
NY-7	Nydia Velazquez (D) (re-elected)	Dem 83% 16%	Solid D
NY-8	Hakeem Jeffries (D) (re-elected)	Dem 83% 17%	Solid D
NY-9	Yvette Clarke (D) (re-elected)	Dem 81% 18%	Solid D
NY-10	Jerrold Nadler (D) (re-elected)	Dem 69% 30%	Solid D
NY-11		Not Yet Called	Toss Up
NY-12	Carolyn Maloney (D) (re-elected)	✓ Dem 79% 20%	Solid D

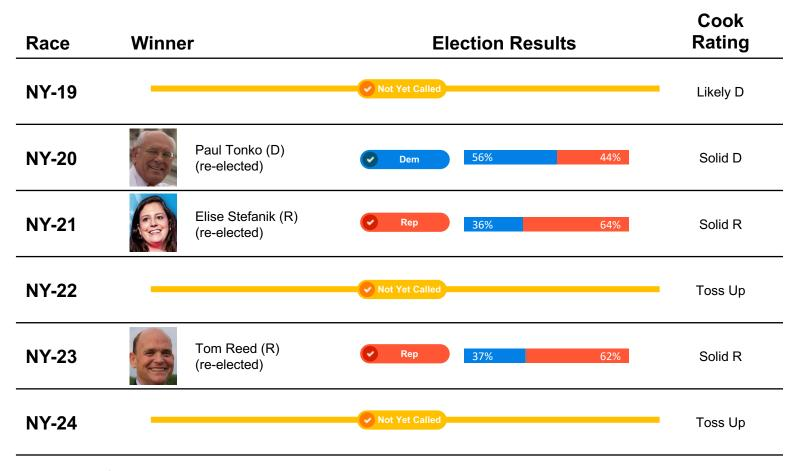


New York races (page 3 of 5)

Race	Winner	Election Results	Cook Rating
NY-13	Adriano Espaillat (D) (re-elected)	Oem 90% 8%	Solid D
NY-14	Alexandria Ocasio- Cortez (D) (re-elected)	Dem 69% 31%	Solid D
NY-15	Ritchie Torres (D) (new member)	Dem 88% 12%	Solid D
NY-16	Jamaal Bowman (D) (new member)	Dem 83% 17%	Solid D
NY-17	Mondaire Jones (D) (new member)	Dem 54% 40%	Solid D
NY-18		Not Yet Called	Solid D



New York races (page 4 of 5)





New York races (page 5 of 5)

Race	Winner	Election Results	Cook Rating
NY-25	Joseph Morelle (D) (re-elected)	Dem 53% 45%	Solid D
NY-26	Brian Higgins (D) (re-elected)	Dem 66% 32%	Solid D
NY-27	Chris Jacobs (R) (re-elected)	Rep 35% 64%	Solid R



Ohio races (page 1 of 3)

Race	Winner	Election Results	Cook Rating
OH-1	Steve Chabot (R) (re-elected)	Rep 45% 52%	Toss Up
OH-2	Brad Wenstrup (R) (re-elected)	Rep 39% 61%	Solid R
OH-3	Joyce Beatty (D) (re-elected)	✓ Dem 71% 29%	Solid D
OH-4	Jim Jordan (R) (re-elected)	₹ Q Q Q Q Q Q Q Q Q Q	Solid R
OH-5	Bob Latta (R) (re-elected)	Rep 68%	Solid R
OH-6	Bill Johnson (R) (re-elected)	Rep 26% 74%	Solid R



Ohio races (page 2 of 3)

Race	Winner	Election Results	Cook Rating
OH-7	Bob Gibbs (R) (re-elected)	✓ Rep 29% 68%	Solid R
OH-8	Warren Davidson (R) (re-elected)	✓ Rep 31% 69%	Solid R
OH-9	Marcy Kaptur (D) (re-elected)	Dem 63% 37%	Solid D
OH-10	Mike Turner (R) (re-elected)	✓ R ep 58%	Likely R
OH-11	Marcia Fudge (D) (re-elected)	Dem 80% 20%	Solid D
OH-12	Troy Balderson (R) (re-elected)	✓ Rep 55%	Likely R



Ohio races (page 3 of 3)

Race	Winner	Election Results	Cook Rating
OH-13	Tim Ryan (D) (re-elected)	Dem 52% 45%	Solid D
OH-14	David Joyce (R) (re-elected)	✓ Rep 40% 60%	Solid R
OH-15	Steve Stivers (R) (re-elected)	Rep 37% 63%	Solid R
OH-16	Anthony Gonzalez (R) (re-elected)	Rep 37% 63%	Solid R



Oklahoma races

Race	Winner		Election Resu	ılts	Cook Rating
US Senate	Jim Inhofe (re-elected		33%	63%	Solid R
OK-1	Kevin Herr (re-elected		33% 33% Sep	64%	Solid R
OK-2	Markwayne (re-elected	e Mullin (R)	22%	75%	Solid R
OK-3	Frank Luca (re-elected		22%	78%	Solid R
OK-4	Tom Cole (re-elected		29%	68%	Solid R
OK-5	Stephanie (new mem		48%	52%	Toss Up



Oregon races

Race	Winner	Election Results	Cook Rating
US Senate	Jeff Merkley (D) (re-elected)	✓ Dem 57% 39%	Solid D
OR-1	Suzanne Bonamici (re-elected)	(D) Dem 65% 35%	Solid D
OR-2	Cliff Bentz (R) (new member)	Rep 37% 60%	Solid R
OR-3	Earl Blumenauer (D (re-elected)	Dem 74% 23%	Solid D
OR-4	Peter DeFazio (D) (re-elected)	Dem 52% 46%	Lean D
OR-5	Kurt Schrader (D) (re-elected)	Dem 52% 45%	Solid D



Pennsylvania races (page 1 of 3)

Race	Winner	Election Results	Cook Rating
PA-1	Brian Fitzpatrick (R) (re-elected)	Rep 43% 57%	Lean R
PA-2	Brendan Boyle (D) (re-elected)	Dem 72% 28%	Solid D
PA-3	Dwight Evans (D) (re-elected)	Dem 91% 9%	Solid D
PA-4	Madeleine Dean (D) (re-elected)	Dem 59% 41%	Solid D
PA-5	Mary Gay Scanlon (D) (re-elected)	Dem 65% 35%	Solid D
PA-6	Chrissy Houlahan (D) (re-elected)	Dem 56% 44%	Solid D



Pennsylvania races (page 2 of 3)

Race	Winner	Election Results	Cook Rating
PA-7	Susan Wild (D) (re-elected)	Dem 52% 48%	Likely D
PA-8	Matt Cartwright (D) (re-elected)	Dem 52% 48%	Lean D
PA-9	Dan Meuser (R) (re-elected)	Rep 34% 66%	Solid R
PA-10	Scott Perry (R) (re-elected)	✓ Rep 53%	Toss Up
PA-11	Lloyd Smucker (R) (re-elected)	Rep 37% 63%	Solid R
PA-12	Fred Keller (R) (re-elected)	▼ Rep 29% 71%	Solid R



Pennsylvania races (page 3 of 3)

Race	Winner	Election Results	Cook Rating
PA-13	John Joyce (R) (re-elected)	Rep 27% 73%	Solid R
PA-14	Guy Reschenthaler (R) (re-elected)	Rep 35% 65%	Solid R
PA-15	Glenn Thompson (R) (re-elected)	Rep 27% 73%	Solid R
PA-16	Mike Kelly (R) (re-elected)	Rep 41% 59%	Likely R
PA-17	Conor Lamb (D) (re-elected)	Dem 51% 49%	Likely D
PA-18	Mike Doyle (D) (re-elected)	Dem 69% 31%	Solid D



Rhode Island races

Race	Winner	Election Results	Cook Rating
US Senate	John Reed (D) (re-elected)	Dem 66% 34%	Solid D
RI-1	David Cicilline (D) (re-elected)	Dem 71% 16%	Solid D
RI-2	James Langevin (D) (re-elected)	Dem 58% 42%	Solid D



South Carolina races (page 1 of 2)

Race	Winner	Election Results	Cook Rating
US Senate	Lindsey Graham (R) (re-elected)	Rep 44% 54%	Toss Up
SC-1	Nancy Mace (R) (new member)	Rep 49% 51%	Lean D
SC-2	Joe Wilson (R) (re-elected)	Rep 43% 56%	Solid R
SC-3	Jeff Duncan (R) (re-elected)	29% 71%	Solid R
SC-4	William Timmons (R) (re-elected)	Rep 37% 62%	Solid R
SC-5	Ralph Norman (R) (re-elected)	Rep 40% 60%	Solid R



South Carolina races (page 2 of 2)

Race	Winner	Election Results	Cook Rating
SC-6	Jim Clyburn (D) (re-elected)	Dem 68% 31%	Solid D
SC-7	Tom Rice (R) (re-elected)	✓ Rep 38% 62%	Solid R



South Dakota races

Race	Winner	Election Results	Cook Rating
US Senate	Mike Rounds (R) (re-elected)	Rep 34% 66%	Solid R
SD-AL	Dusty Johnson (R) (re-elected)	Rep 19% 81%	Solid R



Tennessee races (page 1 of 2)

Race	Winner	Election Results	Cook Rating
US Senate	Bill Hagerty (R) (new member)	Rep 35% 62%	Solid R
TN-1	Diana Harshbarger (l (new member)	R) Rep 22% 75%	Solid R
TN-2	Tim Burchett (R) (re-elected)	Rep 31% 68%	Solid R
TN-3	Chuck Fleischmann (re-elected)	(R) Rep 31% 67%	Solid R
TN-4	Scott DesJarlais (R) (re-elected)	Rep 33% 67%	Solid R
TN-5	Jim Cooper (D) (re-elected)	AP does not report election results for this race	Solid D



Tennessee races (page 2 of 2)

Race	Winner	Election Results	Cook Rating
TN-6	John Rose (R) (re-elected)	Rep 24% 74%	Solid R
TN-7	Mark Green (R) (re-elected)	Rep 27% 70%	Solid R
TN-8	David Kustoff (R) (re-elected)	Rep 29% 69%	Solid R
TN-9	Steve Cohen (D) (re-elected)	✓ Dem 77% 20%	Solid D



Texas races (page 1 of 7)

Race	Winner	Election Results	Cook Rating
US Senate	John Cornyn (R) (re-elected)	Rep 44% 54%	Lean R
TX-1	Louie Gohmert (R) (re-elected)	✓ Rep 27% 73%	Solid R
TX-2	Dan Crenshaw (R) (re-elected)	Rep 42% 56%	Likely R
TX-3	Van Taylor (R) (re-elected)	Rep 43% 55%	Lean R
TX-4	Pat Fallon (R) (new member)	Rep 23% 75%	Solid R
TX-5	Lance Gooden (R) (re-elected)	Rep 36% 62%	Solid R



Texas races (page 2 of 7)

Race	Winner	Election Results	Cook Rating
TX-6	Ron Wright (R) (re-elected)	Rep 44% 53%	Likely R
TX-7	Lizzie Fletcher (D) (re-elected)	Dem 51% 47%	Likely D
TX-8	Kevin Brady (R) (re-elected)	Rep 25% 73%	Solid R
TX-9	Al Green (D) (re-elected)	Dem 76% 22%	Solid D
TX-10	Michael McCaul (R) (re-elected)	Rep 45% 53%	Toss Up
TX-11	August Pfluger (R) (new member)	Rep 18% 80%	Solid R



Texas races (page 3 of 7)

Race	Winner	Election Results	Cook Rating
TX-12	Kay Granger (R) (re-elected)	Rep 33% 64%	Solid R
TX-13	Ronny Jackson (R) (new member)	Rep 18% 79%	Solid R
TX-14	Randy Weber (R) (re-elected)	Rep 38% 62%	Solid R
TX-15	Vicente Gonzalez (D) (re-elected)	Dem 51% 48%	Solid D
TX-16	Veronica Escobar (D) (re-elected)	Dem 64% 36%	Solid D
TX-17	Pete Sessions (R) (new member)	Rep 56%	Solid R



Texas races (page 4 of 7)

Race	Winner	Election Results	Cook Rating
TX-18	Sheila Jackson Lee (D) (re-elected)	Dem 73% 23%	Solid D
TX-19	Jodey Arrington (R) (re-elected)	Rep 23% 75%	Solid R
TX-20	Joaquin Castro (D) (re-elected)	✓ Dem 65% 33%	Solid D
TX-21	Chip Roy (R) (re-elected)	Rep 45% 52%	Toss Up
TX-22	Troy Nehls (R) (new member)	✓ Rep 45% 52%	Toss Up
TX-23	Tony Gonzales (R) (new member)	✓ Rep 51%	Lean D



Texas races (page 5 of 7)

Race	Winner	Election Results	Cook Rating
TX-24	Beth Van Duyne (R) (new member)	Rep 47% 49%	Lean D
TX-25	Roger Williams (R) (re-elected)	Rep 42% 56%	Likely R
TX-26	Michael Burgess (R) (re-elected)	Rep 37% 61%	Solid R
TX-27	Michael Cloud (R) (re-elected)	Rep 35% 63%	Solid R
TX-28	Henry Cuellar (D) (re-elected)	Dem 58% 39%	Solid D
TX-29	Sylvia Garcia (D) (re-elected)	✓ Dem 71% 27%	Solid D
TX-29		✓ Dem 71% 27%	Solid D



Texas races (page 6 of 7)

Race	Winner	Election Results	Cook Rating
TX-30	Eddie Johnson (D) (re-elected)	Dem 77% 18%	Solid D
TX-31	John Carter (R) (re-elected)	Rep 44% 53%	Lean R
TX-32	Colin Allred (D) (re-elected)	Dem 52% 46%	Likely D
TX-33	Marc Veasey (D) (re-elected)	Oem 67% 25%	Solid D
TX-34	Filemon Vela (D) (re-elected)	Dem 55% 42%	Solid D
TX-35	Lloyd Doggett (D) (re-elected)	Dem 65% 30%	Solid D



Texas races (page 7 of 7)

Race	Winner	Election Results	Cook Rating
TX-36	Brian Babin (R) (re-elected)	Rep 24% 74%	Solid R



Utah races

Race	Winne	er		Cook Rating		
Governor		Spencer Cox (R) (new member)	Rep	31%	64%	Solid R
UT-1		Blake Moore (R) (new member)	Rep	30%	70%	Solid R
UT-2		Chris Stewart (R) (re-elected)	Rep	37%	59%	Solid R
UT-3		John Curtis (R) (re-elected)	Rep	27%	69%	Solid R
UT-4			Not Yet C	Called		Toss Up



Virginia races (page 1 of 2)

Race	Winne	er	E	lection Res	sults	Cook Rating
US Senate		Mark Warner (D) (re-elected)	Dem	56%	44%	Solid D
VA-1		Robert Wittman (R) (re-elected)	Rep	42%	58%	Solid R
VA-2	(3)	Elaine Luria (D) (re-elected)	Dem	51%	46%	Lean D
VA-3		Bobby Scott (D) (re-elected)	Dem	68%	32%	Solid D
VA-4		Donald McEachin (D) (re-elected)	Dem	61%	39%	Solid D
VA-5		Robert Good (R) (new member)	Rep	47%	53%	Toss Up



Virginia races (page 2 of 2)

Race	Winner	Election Results	Cook Rating
VA-6	Ben Cline (R) (re-elected)	Rep 35% 65%	Solid R
VA-7	Abigail Spanberger (D) (re-elected)	Dem 51% 49%	Lean D
VA-8	Donald Beyer (D) (re-elected)	Dem 76% 24%	Solid D
VA-9	Morgan Griffith (R) (re-elected)	AP does not report election results for this race	Solid R
VA-10	Jennifer Wexton (D) (re-elected)	Dem 57% 43%	Solid D
VA-11	Gerry Connolly (D) (re-elected)	Dem 72% 28%	Solid D



Vermont races

Race	Winne	er		E	lection Re	sults	Cook Rating
Governor		Phil Scott (R) (re-elected)	•	Rep	27%	69%	Solid R
VT-AL		Peter Welch (D) (re-elected)	•	Dem	67%	27%	Solid D



Washington races (page 1 of 2)

Race	ace Winner			Ele	Cook Rating		
Governor		Jay Inslee (D) (re-elected)	Ø	Dem	57%	43%	Solid D
WA-1		Suzan DelBene (D) (re-elected)	•	Dem	59%	41%	Solid D
WA-2		Rick Larsen (D) (re-elected)	•	Dem	63%	37%	Solid D
WA-3		Jaime Herrera Beutler (R) (re-elected)	•	Rep	44%	56%	Lean R
WA-4		Dan Newhouse (R) (re-elected)	•	Rep	34%	66%	Solid R
WA-5		Cathy McMorris Rodgers (R) (re-elected)	•	Rep	39%	61%	Solid R



Washington races (page 2 of 2)

Race	Winner	Election Results	Cook Rating
WA-6	Derek Kilmer (D) (re-elected)	Dem 60% 40%	Solid D
WA-7	Pramila Jayapal (D) (re-elected)	Dem 83% 17%	Solid D
WA-8	Kim Schrier (D) (re-elected)	Dem 52% 48%	Likely D
WA-9	Adam Smith (D) (re-elected)	Dem 74% 26%	Solid D
WA-10	Marilyn Strickland (D) (new member)	Dem 58% 42%	Solid D



Wisconsin races (page 1 of 2)

Race	Winner	Election Results	Cook Rating
WI-1	Bryan Steil (R) (re-elected)	Rep 41% 59%	Solid R
WI-2	Mark Pocan (D) (re-elected)	Dem 70% 30%	Solid D
WI-3	Ron Kind (D) (re-elected)	Dem 51% 49%	Lean D
WI-4	Gwen Moore (D) (re-elected)	Dem 75% 23%	Solid D
WI-5	Scott Fitzgerald (R) (new member)	Rep 40% 60%	Solid R
WI-6	Glenn Grothman (R) (re-elected)	Rep 41% 59%	Solid R



Wisconsin races (page 2 of 2)

Race	Winner	Election Results	Cook Rating
WI-7	Tom Tiffany (R) (re-elected)	Rep 39% 61%	Solid R
WI-8	Mike Gallagher (R) (re-elected)	Rep 36% 64%	Solid R



West Virginia races

Race	Winner			EI	Cook Rating		
Governor		Jim Justice (R) (re-elected)		Rep	31%	65%	Solid R
US Senate	9	Shelley Moore Capito (R) (re-elected)	•	Rep	27%	70%	Solid R
WV-1		David McKinley (R) (re-elected)		Rep	31%	69%	Solid R
WV-2		Alex Mooney (R) (re-elected)		Rep	37%	63%	Solid R
WV-3		Carol Miller (R) (re-elected)	•	Rep	29%	71%	Solid R



Wyoming races

Race	Winner	Election Results	Cook Rating
US Senate	Cynthia Lummis (R) (new member)	27% 73%	Solid R
WY-AL	Liz Cheney (R) (re-elected)	Rep 25% 69%	Solid R

